
WORDSMITH



PAMELA ARLOV

Checklist for Revision

The Topic Sentence

- ✓ Does the paragraph have a topic sentence that clearly states the main idea of the entire paragraph?
- ✓ Is the topic sentence the first or second sentence in the paragraph?

The Supporting Sentences


- ✓ Does each sentence of the paragraph support the topic sentence?
- ✓ Do your examples and explanations provide specific detail to support the topic sentence?
- ✓ Is each point you raise adequately explained and supported?

The Ending

- ✓ Is the last sentence satisfying and final-sounding?
- ✓ Does the last sentence serve as a summary or closing sentence for the entire paragraph?

Checking Coherence

- ✓ Is the order of ideas clear and logical?
- ✓ Are transitional words used effectively?



Why Do You Need This New Edition?

If you're wondering why you should buy this new edition of Wordsmith: A Guide to Paragraphs and Short Essays, Fifth Edition, here are six good reasons!

- I. Build Confidence and Creativity with Informal Writing Assignments. Each of the writing modes chapters (Chapters 7, 8, and 9) contains new impromptu writing assignments called Small Scrawls. Designed to be completed in one sitting, Small Scrawls will help you become quicker and more fluid in your writing.
- Recognize Formal and Informal Situations and Write Appropriately for Both. When you speak, you naturally shift between formal and informal language, depending on the situation. Chapter 25, Word Choice, has been updated to help you fine tune that skill and to recognize categories of word choice that are generally not appropriate for college writing, such as slang, textspeak, and more.
- Write Persuasively. Arguing effectively and writing persuasively are essential skills not only for college writing

but also for the writing you will do in your career and throughout your life. This edition of *Wordsmith* includes an updated section on argument in Chapter 9, Examining Logical Connections.

- Explore New Topics in Two New Readings. The readings section has been updated with two new essays on hot topics in today's culture.
- 5. Enjoy Reading Your Textbook. A conversational tone and real-world examples make reading and completing your assignments less tedious. Concise instruction tells you what you need to know in a straightforward manner, making it easier for you to absorb even the most challenging lessons. New exercises, visuals, and chapter openers throughout the text bring the material to life and add humor to the text.
- 6. Master Chapter Content with Chapter Goals and Integrated MyWritingLab Prompts. Each chapter in Wordsmith now opens with a chapter goal and ties in to the most powerful online writing tool on the planet, Pearson's MyWritingLab (www.mywritinglab.com). Now you can truly grasp chapter content and test your understanding of that content with MyWritingLab in a more meaningful way.

PEARSON

ANNOTATED INSTRUCTOR'S EDITION

Wordsmith

A Guide to Paragraphs and Short Essays

Fifth Edition

Pamela Arlov *Macon State College*



Boston Columbus Indianapolis New York San Francisco Upper Saddle River Amsterdam Cape Town Dubai London Madrid Milan Munich Paris Montreal Toronto Delhi Mexico City Sao Paulo Sydney Hong Kong Seoul Singapore Taipei Tokyo **Senior Acquisitions Editor:** Matthew Wright

Development Editor: Erin Reilly Marketing Manager: Kurt Massey Supplements Editor: Amanda Dykstra Media Project Manager: Rob St. Laurent

Associate Managing Editor: Bayani Mendoza de Leon

Production/Project Manager: Raegan Keida Heerema

Project Coordination, Text Design, and Electronic Page Makeup: Laserwords

Cover Designer/Manager: Nancy Danahy

Manufacturing Manager: Mary Ann Gloriande

Printer/Binder: Edwards Brothers **Cover Printer:** Lehigh-Phoenix Color/Hagerstown To my husband, Nick, with all my love.

This book was set in 10.5/12.5 Palatino.

Credits and acknowledgments borrowed from other sources and reproduced, with permission, in this textbook appear on page 519.

Copyright © 2012, 2010, 2007, 2004 by Pearson Education, Inc.

All rights reserved. Manufactured in the United States of America. This publication is protected by Copyright, and permission should be obtained from the publisher prior to any prohibited reproduction, storage in a retrieval system, or transmission in any form or by any means, electronic, mechanical, photocopying, recording, or likewise. To obtain permission(s) to use material from this work, please submit a written request to Pearson Education, Inc., Permissions Department, 1 Lake St., Upper Saddle River, NJ 07458, or you may fax your request to 201-236-3290.

10 9 8 7 6 5 4 3 2 1—EB—14 13 12 11



Student ISBN-13: 978-0-205-06023-8

ISBN 10: 0-205-06023-4

Annotated Instructor's Edition ISBN-13: 978-0-205-24437-9

www.pearsonhighered.com ISBN-10: 0-205-24437-8

Preface xv

PART 1 Composition 1

Chapter 1 The Writing Process 1

The Writing Process 3
Prewriting 3
Planning 3
Drafting 3
Revising 4
Proofreading 4
An Important Point 4
The Writing Process: Stephanie's
Paragraph 5
Writing for Right-Brained Writers 10

Chapter 2 Preparing to Write 13

Prewriting 14
Prewriting Methods 15
Brainstorming 15
Freewriting 16

Invisible Writing: A Computer
Technique 17
Clustering 17
Outlining 19
Journal Writing 20
The Progressive Writing Assignment 21

Chapter 3 Writing Paragraphs: Topic Sentences 24

Characteristics of an Effective Paragraph 25 Direction: Shaping the Topic Sentence of a Paragraph 26 Progressive Writing Assignment 34

Chapter 4 Writing Paragraphs: Support 36

Characteristics of an Effective Paragraph 37 Support: Using Specific Detail 38 The Difference Between Topic Sentences and Supporting Sentences 38 Recognizing Specific Detail 39

V

vi Contents

Using Specific Words 41 Making Sentences Specific 49 Progressive Writing Assignment 54

Chapter 5 Writing Paragraphs: Unity and Coherence 55

Characteristics of an Effective
Paragraph 55
Unity: Sticking to the Point 57
Coherence: Holding the Paragraph
Together 61
Progressive Writing Assignment 68

Chapter 6 Revising, Proofreading, and Formatting 70

Revising 71
Checklist for Revision 72
Proofreading 75
The Top-Down Technique 75
The Bottom-Up Technique 75
The Targeting Technique 76
Proofreading the Computer-Generated Paragraph 76
Formatting 78
Handwritten Documents 78
Computer-Generated Documents 79
Progressive Writing Assignment 80

Chapter 7 Showing and Telling: Description, Narration, and Example 81

Description, Narration, and Example in Action 82
Laying the Groundwork for Descriptive Writing 85
Description 86
Sense Impressions 86
Spatial Order 89

Establishing a Dominant Impression 90 Wordsmith's Corner: Sample Descriptive Paragraphs 92 Topics for Practicing Descriptive Writing 94 Narration 96 Laying the Groundwork for Narrative Writing 96 Steps to Writing a Successful Narrative 97 Wordsmith's Corner: Sample Narrative Paragraphs 99 Topics for Practicing Narrative Writing 101 Examples 102 Laying the Groundwork for Writing Using Examples 103 The Short Example 103 The Sentence-Length Example 104 The Extended Example 106 Wordsmith's Corner: Paragraphs Developed by Example 107 Topics for Practicing Writing with Examples 109 Topics for Combining Methods of Development 111 Real-World Assignments 112

Chapter 8 Limiting and Ordering: Definition, Classification, and Process 114

Definition, Classification,

and Process 114

Definition, Classification, and Process in Action 115

Definition 118

Laying the Groundwork for Writing a Definition 119

Setting Up Your Definition Paragraph 119

Wordsmith's Corner: Sample Definition Paragraphs 121

Topics for Practicing Definition 123

Classification 125

Laying the Groundwork for Classification 126 Establishing a Basis for Classification 126 Wordsmith's Corner: Sample Classification Paragraphs 129 Topics for Practicing Classification 131 Process 133 Laying the Groundwork for Process Writing 133 Organizing the Process Paper 134 Wordsmith's Corner: Sample Process Paragraphs 134 **Topics for Practicing Process** Writing 136 **Topics for Combining Methods** of Development 138 Real-World Assignments 139

Chapter 9 Examining Logical Connections: Comparison-Contrast, Cause-Effect, and Argument 141

Comparison-Contrast, Cause-Effect, and Argument in Action 143 Comparison-Contrast 145 Laying the Groundwork for Comparison and Contrast 145 Setting up a Comparison-Contrast Paragraph 146 Wordsmith's Corner: Sample Comparison-Contrast Paragraphs 149 **Topics for Practicing Comparison-Contrast** Writing 151 Cause and Effect 153 Laying the Groundwork for Cause-Effect Writing 154 Identifying Causes and Effects 155 Wordsmith's Corner: Sample Cause-Effect Paragraphs 155 Topics for Practicing Cause and Effect Writing 158

Argument and Persuasion 159

Aristotle's Influence on Argument and Persuasion 160

Signs of Flawed Logic in Argument 161
Laying the Groundwork for Writing Argument and Persuasion 163

Taking Sides 164

Will You Change Anyone's Mind? 165

Wordsmith's Corner: Sample Argument and Persuasion Paragraphs 166

Topics for Practicing Argument and Persuasion 168

Topics for Combining Methods of Development 169

Real-World Assignments 170

Chapter 10 Writing an Essay 172

Parts of an Essay 173 Sample Essay 175 Meeting the Challenge of Essay Writing 176 Characteristics of an Effective Essay 176 Writing the Essay 176 **Providing Direction: Writing** the Thesis Statement 177 Getting Started: Introducing the Essay 179 The Body Paragraphs: Unity 181 The Body Paragraphs: Support 183 The Body Paragraphs: Coherence 185 A Graceful Exit: The Conclusion 186 Wordsmith's Corner: Sample Essays 187 Topics for Writing Essays 190 Checklist for Revision 193

Chapter 11 Writing Summary Reports 194

Writing a Summary Report 195 Five Steps in Writing an Article Summary 195

viii Contents

Step 1: Choose a Topic and Find Sources of Information 196 Step 2: Evaluate Sources of Information 197 Step 3: Read Your Article Thoroughly 198 Step 4: Draft Your Paper 199 Step 5: Format, Proofread, and Cite Your Source 200 Paraphrasing: An Essential Skill 200 Using Documentation Styles 205 Why Use a Documentation Style? 205 Brief Guide to the APA (American Psychological Association) Style 206 Formatting Your Paper 206 Preparing the Title Page 207 Referencing Sources within Your Paper 207 The References List 208 Brief Guide to the MLA (Modern Language Association) Style 210 Formatting Your Paper 210 Referencing Sources within Your Paper 210 The Works Cited List 211 A Model Summary Report 212 Summary Report Assignments 219

PART 2 Grammar 220

Chapter 12 Verbs and Subjects 220

Action and Linking Verbs 220
Action Verbs 221
Linking Verbs 221
Recognizing Verbs and Subjects 223
Finding the Verb 223
Finding the Subject 225
Recognizing Prepositional
Phrases 226

Regular and Irregular Verbs 228 Puzzling Pairs 231 Review Exercises 234

Chapter 13 Subject-Verb Agreement 238

The Basic Pattern 238
Problems in Subject-Verb Agreement 242
Prepositional Phrase between
the Subject and the Verb 242
Indefinite Pronouns as Subjects 243
Subject Following the Verb 244
Compound Subjects 245
Review Exercises 248

Chapter 14 Verb Shifts 252

Shifts in Tense 253
Avoiding Unnecessary Tense Shifts 253
Active Voice and Passive Voice 255
Uses of Active Voice and Passive
Voice 258
Writing Sentences in Active Voice
and Passive Voice 258
Correcting Shifts in Voice 260
Review Exercises 261

Chapter 15 Coordination and **Subordination** 267

Writing Effective Sentences 267
Connecting Ideas through
Coordination 268
Comma and FANBOYS 268
Semicolon and Joining Word 269
Connecting Ideas through
Subordination 271
Creating Emphasis through
Subordination 274
Review Exercises 275

Chapter 16 Run-on Sentences 280

What Is a Run-on Sentence? 280
Correcting Run-ons 282
Method 1: Period and Capital Letter 282
Method 2: Comma and FANBOYS
Conjunction 283
Method 3: Semicolon 284
Method 4: Semicolon and Joining
Word 285

Method 5: Dependent Word 286

Chapter 17 Sentence Fragments 294

Review Exercises 289

What Is a Sentence Fragment? 294
Dependent Clause Fragments 295
Verbal Phrase Fragments (to, -ing, and -ed) 296
Missing-Subject Fragments 300
Example and Exception
Fragments 302
Prepositional Phrase Fragments 303
Review Exercises 304

Chapter 18 Pronoun Case 310

Subject and Object Pronouns 310
Subject Pronouns 311
Object Pronouns 313
Intensive and Reflexive Pronouns 314
Intensive Pronouns 314
Reflexive Pronouns 314
Problems with Intensive and Reflexive Pronouns 315
Using Who and Whom 316
The Substitution Method for Who and Whom 316
Who and Whom in Questions 318

Who and Whom after Prepositions 318 Review Exercises 320

Chapter 19 Pronoun Agreement, Reference, and Point of View 324

Pronoun Agreement 325
Problems in Pronoun Agreement 326
Pronouns and Gender Fairness 328
Pronoun Reference 330
Pronoun Reference Problem: No
Antecedent 330
Pronoun Reference Problems
with This 331
Pronoun Point of View 333
Review Exercises 334

Chapter 20 Adjectives, Adverbs, and Articles 340

Adjectives 341
Adjective Forms: Positive,
Comparative, and Superlative 341
Adverbs 344
Puzzling Pairs 347
Articles 349
Using A and An 349
Review Exercises 351

Chapter 21 Parallel Structure 354

Review Exercises 357

Chapter 22 Misplaced and Dangling Modifiers 362

Misplaced Modifiers 363
Dangling Modifiers 365
Review Exercises 367

Chapter 23 Capital Letters 371

Capital Letters to Begin Sentences 371 Capitalization of Words Referring to Individuals 372 Names and the Pronoun *I* 372 Family Relationships 372 Professional Titles 373 Capitalization of Words Referring to Groups 373 Religions, Geographic Locations, Races, and Nationalities 373 Organizations, Businesses, and Agencies 374 Capitalization of Words Referring to Time and Place 375 Months, Days, Holidays, and Seasons 375 Place Names 375 Capitalization of Words Referring to Things and Activities 377 School Subjects 377 Titles 377 Consumer Products 377 Abbreviations 378 Review Exercises 378

Chapter 24 Words Commonly Confused 382

Words Commonly Confused 382 Review Exercises 387

Chapter 25 Word Choice 391

Slang and Textspeak 392 Clichés 394 Wordiness 395 Review Exercises 398

Chapter 26 Commas 404

Commas to Set Off Introductory Words,
Phrases, and Clauses 405
Commas to Join Items in a Series 405
Commas to Join Independent
Clauses 407
Commas around Interrupters 408
Commas with Direct Quotations 409
Commas in Names and Dates 410
Review Exercises 411

Chapter 27 Other Punctuation 416

End Punctuation: Period, Question Mark, and Exclamation Point 417 The Period 417 The Ouestion Mark 417 The Exclamation Point 418 The Semicolon 419 Semicolon to Join Independent Clauses 419 Semicolon to Join Items in a List 419 Colons and Dashes: Formal and Informal Punctuation 420 The Colon 420 The Dash 421 Parentheses: Tools of Understatement 422 Review Exercises 423

Chapter 28 Apostrophes 427

Apostrophes in Contractions 427
Apostrophes to Show Possession 429
Making Nouns Possessive 429
Distinguishing Possessives from Simple Plurals 431
Possessive Forms of Pronouns 432
Proofreading for Apostrophe Errors 433
Review Exercises 435

Chapter 29 Quotation Marks 439

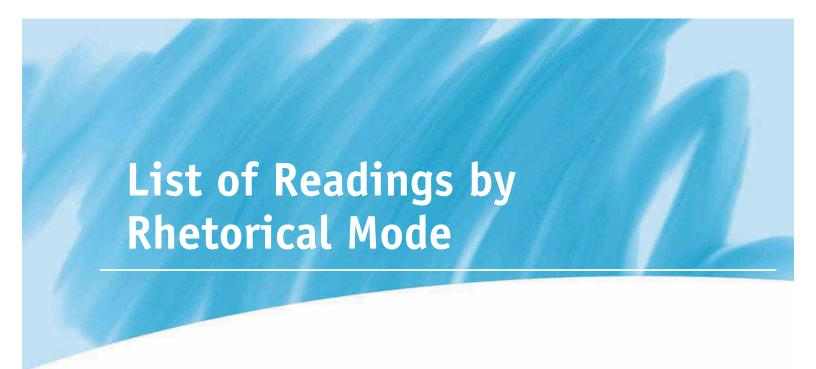
Quotation Marks to Signal
Quotations 440
Direct Quotations 440
Indirect Quotations 442
Quotation Marks, Italics, and Underlining
to Set Off Titles 444
Review Exercises 446

Grammar Review: Five Editing Exercises 450

PART 3 Readings 457

Action Hero, Rulon Openshaw 457 A Generation of Slackers? Not So Much, Catherine Rampell 462 Setting Boundaries, Cara DiMarco 468 How's the Day Treating You? Your Teller Wants to Know, Ann Bancroft 473 Barbie Madness, Cynthia Tucker 478 Living at Warp Speed, Michael Ashcraft 483 Recipe for a Sick Society, Donna Britt 488 Don't Blame Me! The New "Culture of Victimization," John J. Macionis 493 One for the Books, Rheta Grimsley Johnson 499 Civil Rites, Caroline Miller 503 Conversational Ballgames, Nancy Masterton Sakamoto 508 I Wonder: Was It Me or Was It My Sari? Shoba Narayan 514

Credits 519 Index 523



Description

Action Hero, Rulon Openshaw 457 Barbie Madness, Cynthia Tucker 478 I Wonder: Was It Me or Was It My Sari? Shoba Narayan 514

Narration

Action Hero, Rulon Openshaw 457 How's the Day Treating You? Your Teller Wants to Know, Ann Bancroft 473 Civil Rites, Caroline Miller 503 I Wonder: Was It Me or Was It My Sari? Shoba Narayan 514

Example

A Generation of Slackers? Not So Much, Catherine Rampell 462 Setting Boundaries, Cara DiMarco 468 How's the Day Treating You? Your Teller Wants to Know, Ann Bancroft 473 Living at Warp Speed, MichaelAshcraft 483One for the Books, Rheta GrimsleyJohnson 499Civil Rites, Caroline Miller 503

Definition

Setting Boundaries, Cara DiMarco 468

Classification

Don't Blame Me! The New "Culture of Victimization," John J. Macionis 493

Process

Setting Boundaries, Cara DiMarco 468
Recipe for a Sick Society,
Donna Britt 488
Conversational Ballgames,
Nancy Masterton Sakamoto 508

Comparison-Contrast

A Generation of Slackers? Not So Much, Catherine Rampell 462 Conversational Ballgames, Nancy Masterton Sakamoto 508

Cause-Effect

How's the Day Treating You?
Your Teller Wants to Know,
Ann Bancroft 473
Living at Warp Speed, Michael
Ashcraft 483
Don't Blame Me! The New
"Culture of Victimization," John J.
Macionis 493

I Wonder: Was It Me or Was It My Sari? Shoba Narayan 514

Argument

A Generation of Slackers? Not So Much,
Catherine Rampell 462

How's the Day Treating You?
Your Teller Wants to Know,
Ann Bancroft 473

Barbie Madness, Cynthia Tucker 478

Recipe for a Sick Society, Donna
Britt 488

One for the Books, Rheta Grimsley
Johnson 499



Self-Examination

Action Hero, Rulon Openshaw 457 Setting Boundaries, Cara DiMarco 468

Society and Civilization

A Generation of Slackers? Not So Much, Catherine Rampell 462 How's the Day Treating You? Your Teller Wants to Know, Ann Bancroft 473 Barbie Madness, Cynthia Tucker 478 Living at Warp Speed, Michael Ashcraft 483 Recipe for a Sick Society, Donna
Britt 488

Don't Blame Me! The New
"Culture of Victimization," John J.
Macionis 493

Civil Rites, Caroline Miller 503

Language and Education

One for the Books, Rheta Grimsley
Johnson 499
Conversational Ballgames,
Nancy Masterton Sakamoto 508

Thank you for choosing *Wordsmith: A Guide to Paragraphs and Short Essays* as your textbook. Whether you are teaching from this text or learning from it, it is my hope that you will enjoy its simplicity. Writing itself is a remarkably complex process that incorporates the personality and experience of each writer and each reader. It also requires adherence to agreed-upon rules of grammar, punctuation, and form. Therefore, I have tried to make this book simple in its structure, straightforward in its language and presentation, and easy to use for both instructors and students.

Updates to the Fifth Edition

Several changes have been made in the fifth edition of *Wordsmith: A Guide to Paragraphs and Short Essays*:

- Each chapter is now preceded by new learning goals to help students and instructors alike see what the chapter is intended to accomplish before they begin work in it.
- In response to requests for more informal writing assignments, each of the writing modes chapters (Chapters 7, 8, and 9) now contains several impromptu writing assignments called *Small Scrawls*. These assignments, intended to be completed in one sitting, inspire students' confidence and creativity as well as help them become quicker and more fluid in their writing.

xvi Preface

- The section on argument in Chapter 9, Examining Logical Connections, has been strengthened with new coverage of ethos, pathos, and logos and identifying flawed arguments.
- Because so many instructors and students find MyWritingLab to be an invaluable supplement, MyWritingLab prompts have been added throughout the text to help instructors and students easily access additional course materials.
- Chapter 25, Word Choice, has been updated with a new section on eliminating the more informal constructions spawned by texting and the Internet.
- The Readings section has been updated with two new essays. Catherine Rampell's "A Generation of Slackers? Not So Much" explores the generation gap and contributions of the millennial generation now coming of age. Ann Bancroft's "How's the Day Treating You? Your Teller Wants to Know" looks at the issue of forced courtesy in our culture.
- An annotated instructor's edition is available with answers for most exercises in the text.
- There is little throughout the fifth edition that has not been re-examined and revised. For example, the coverage of APA style has been updated to meet the 2009 guidelines, new content on keeping thesis points parallel has been included in Chapter 3, and many new images and exercises have been added throughout the text.

Features of Wordsmith: A Guide to Paragraphs and Short Essays

- The three-part layout allows the freedom to mix and match the writing chapters, grammar chapters, and readings.
- A structured yet flexible approach to writing encourages clarity and creativity.
- A direct, conversational, student-friendly approach is used throughout.
- Lighthearted chapter openings promote a positive and playful approach to learning.

Part 1 Composition

Part 1, "Composition," takes the paragraph as its primary focus but provides an extensive chapter (Chapter 10) on the five-paragraph essay and a chapter (Chapter 11) on the summary report. The book begins with an overview of the

writing process (Chapter 1), followed by a chapter on prewriting (Chapter 2). Planning and drafting, the next two steps in the writing process, are discussed in Chapters 3, 4, and 5. Chapter 6 deals with revising and proofreading.

Chapters 7, 8, and 9 present methods of development. I have sacrificed some flexibility by grouping the methods, so let me explain why. The first reason is philosophical. I believe it is more realistic to group the modes since they are seldom used in isolation in "real-world" writing. Modes with a similar purpose are grouped together, and the optional "Mixed Methods" assignments at the end of the chapter show how the modes can be used together in a single piece of writing. The second reason for grouping modes is more practical. I have found that, no matter how hard I try, it is not possible to cover nine rhetorical modes in one term. Grouping them allows me to assign a chapter containing three modes and then deal with only one or two in depth. If all three rhetorical modes chapters are assigned, students are exposed to all nine modes even if they practice only a few.

Part 2 Grammar

Part 2, "Grammar," can be used in a variety of ways: with direct in-class instruction, in a lab setting, as a supplement, or for independent study. Part 2 also works well for instructors who want to address more difficult grammar topics in class while assigning easier material or review material for independent study.

In the grammar chapters, explanations are clear, and each topic is taken one skill at a time, with numerous practice exercises for each skill. At the end of each chapter are review exercises in increasing order of difficulty, ending with a paragraph-length editing exercise.

Part 3 Readings

Part 3, "Readings," offers essays written by professional writers. In any craft, the works of accomplished artisans can inspire the apprentice. These essays model writing at its best: entertaining, challenging, and thought provoking. Each reading is followed by a comprehension exercise that includes questions about content, questions about the writer's techniques, and related topics for discussion and writing. Diversity in authorship, subject matter, and rhetorical method is emphasized.

Instructor Resources

Annotated Instructor's Edition. The AIE is a replica of the student text that includes the answers to the exercises. ISBN: 0-205-24437-8.

xviii Preface

Instructor's Resource Manual. The Instructor's Resource Manual contains additional sample syllabi, a student answer key, and two chapter tests for each of the 29 chapters in the text. For each chapter, there is one short answer and one multiple-choice test for instructors to choose from. There is also a grammar pre-test and post-test. Additional chapter-specific assignments and teaching tips provided by Pamela Arlov are included as well. The Instructors Resource Manual is available for download at Pearson's Instructor Resource Center, which can be accessed by going to www.pearsonhighered.com. ISBN: 0-205-23556-5.

PowerPoint Presentation. A presentation for each chapter, which is structured around the chapter learning goals, can be downloaded at Pearson's Instructor Resource Center. You can use these presentations as is or edit them to suit your lecturing style.

Student Resources

MyWritingLab: Where Better Practice Makes Better Writers www.mywritinglab.com

How do you improve your writing skills? MyWritingLab is an online learning system that provides better writing practice through diagnostic assessment and progressive exercises. With this better practice model, students develop the skills needed to become better writers.

- Diagnostic Testing: MyWritingLab's diagnostic test comprehensively assesses student skills in grammar. Students are given an individualized learning path based on the diagnostic's results, identifying the modules in areas where they most need help.
- Progressive Learning: The heart of MyWritingLab is the progressive learning that takes place as students review media and complete the various exercises within each topic. Students move from literal comprehension, to critical understanding, to the ability to demonstrate a skill in their own writing. This progression of critical thinking, not available in any other online resource, enables students to truly master the skills and concepts they need to become successful writers.
- Online Gradebook: All student work in MyWritingLab is captured in the Online Gradebook. Students can monitor their own progress through reports detailing scores on all of the exercises in the course. It also shows which topics students have mastered. Instructors have detailed reports, such as class summaries, that track the progress of their entire class and show individual student detail, as well as topical views and alerts.
- *EText:* The *Wordsmith* etext is accessed through MyWritingLab. Students now have the etext at their fingertips while completing the various exercises

and activities within MyWritingLab. Students can highlight important material in the etext, tab areas they want to refer to again, and add notes to any section for reflection and/or further study throughout the semester.

MyWritingLab access codes can be packaged with the text. To order, please use ISBN: 0-205-87998-5.

For a complete list of additional supplements to package with the text, including dictionaries, a thesaurus, a grammar or editing workbook, and readers, contact your Pearson sales representative, or visit us at www.pearsonhighered.com.

Acknowledgments

I could not have written this book without the help, support, and collaboration of a great many people. I owe thanks to all the staff at Pearson, particularly Matthew Wright, Senior Acquisitions Editor, who is a joy to work with and who has given me some great opportunities; and Erin E. Reilly, Development Editor, who has done so much for this edition of the book that I cannot imagine how I ever did the previous editions without her. I owe a debt of gratitude to Raegan Heerema, Project Manager; Bayani Mendoza de Leon, Associate Managing Editor; Kurt Massey, Marketing Manager; and Eric Stano, Editor in Chief. I also thank the always cheerful, never ruffled Bruce Hobart, Production Coordinator at Laserwords Maine; Rohini Herbert, copy editor par excellence; Maxine Barber, proofreader; and Pam Bliss, cold reader.

Also, I thank the reviewers, whose comments helped shape the most recent edition of the *Wordsmith* series: Sharon Rinkiewicz, Broward College and Jean Sherrod, Pitt Community College.

I also thank Nick Arlov, my dear husband, for his love and support, and for the sacrifices he made so many years ago so that I could attend college. I will always be grateful.

Pamela Arlov *Macon State College*